999 Oronoque Lane, Stratford Connecticut



Professional Office Space Available

18,827 total sq. ft.

Contiguous from 910 sq. ft. to 6,550 sq. ft.

- Location strong for commuters
- > 3/1000 parking
- > Elevator
- Immediate Occupancy
- Building upgrades are in process
- Property manager is onsite

Lease rate: \$18.00 gross plus electric (\$2.25 psf)

Included; daily cleaning.

To arrange a tour contact:

Randy Vidal

203-226-7101 Ext 3, randy@vidalwettenstein.com

Bruce Wettenstein, SIOR


203-226-7101 Ext 2, <u>bruce@vidalwettenstein.com</u>


All information from sources deemed reliable and is submitted subject to errors, omissions, change of price, rental, and property sale and withdrawal notice.





Office Space Available for Lease






 $All\,information\,from\,sources\,deemed\,reliable\,and\,is\,submitted\,subject\,to\,errors,omissions,change\,of\,price,rental,and\,property\,sale\,and\,with drawal\,notice.$



Office Space Available for Lease





 $All\,information\,from\,sources\,deemed\,reliable\,and\,is\,submitted\,subject\,to\,errors,omissions,change\,of\,price,rental,and\,property\,sale\,and\,with drawal\,notice.$



Office Space Available for Lease




All information from sources deemed reliable and is submitted subject to errors, omissions, change of price, rental, and property sale and withdrawal notice.

NIDAL/WETTENSTEIN, LLC



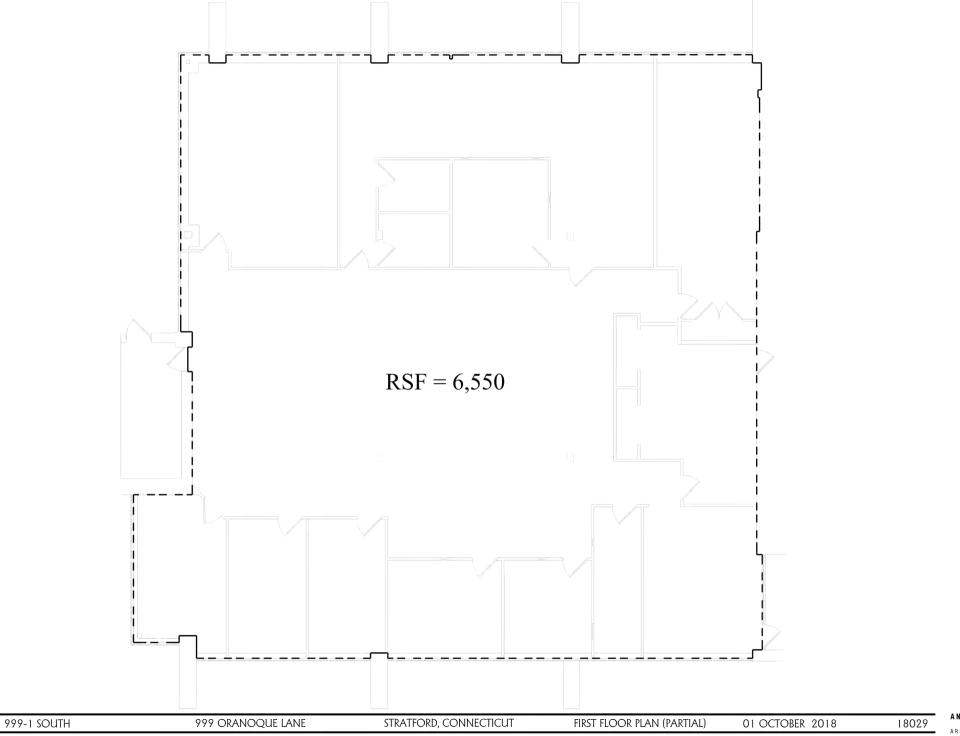
999 Oronoque Lane, Stratford Connecticut



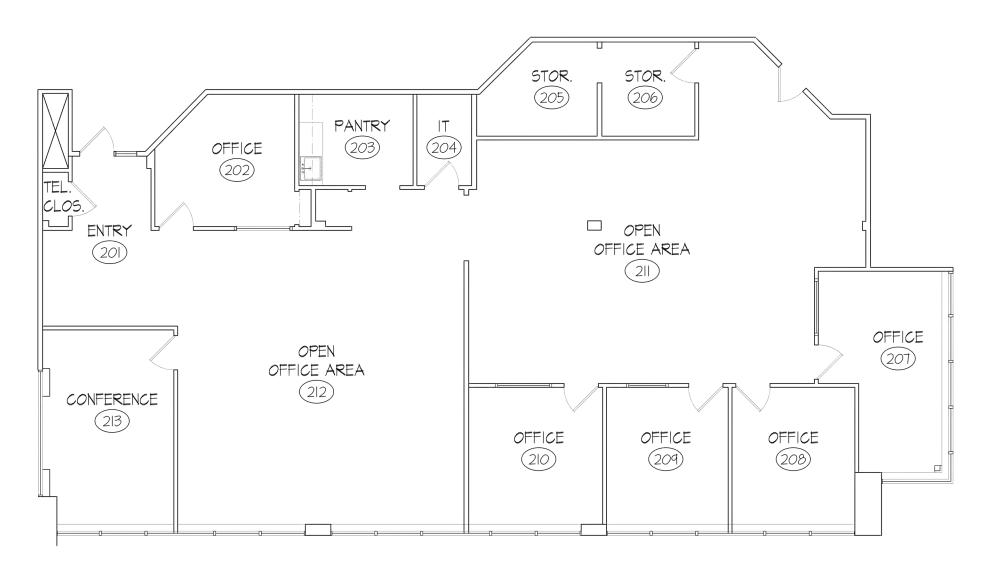
All information from sources deemed reliable and is submitted subject to errors, omissions, change of price, rental, and property sale and withdrawal notice.



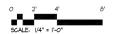




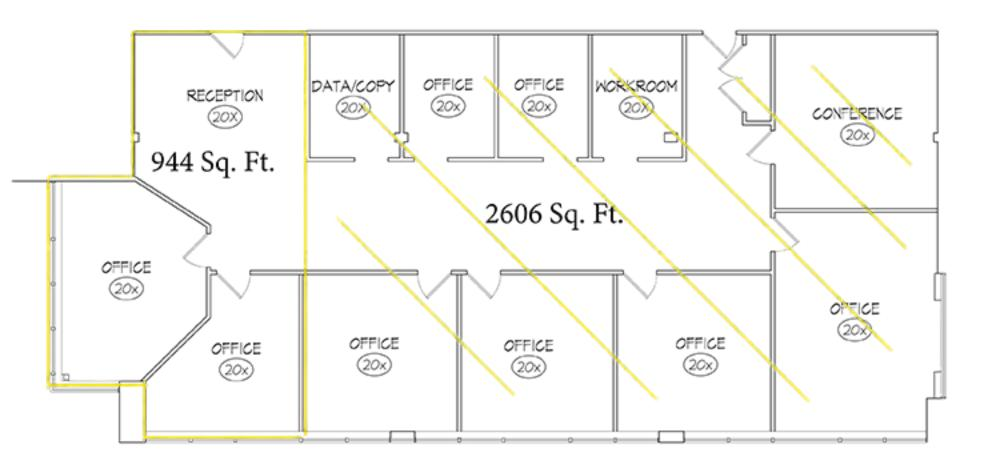




EXISTING SECOND FLOOR PLAN- 3,688 USF SCALE: 1/4" = 1'-0"



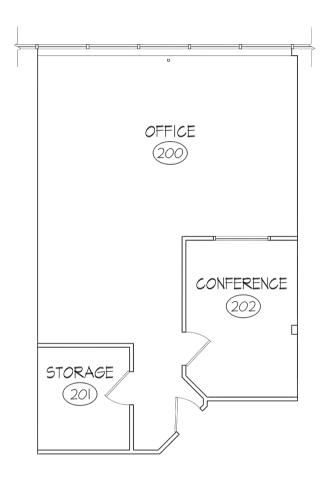




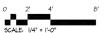
EXISTING FLOOR PLAN 3,550 RENTABLE SQ. FT.



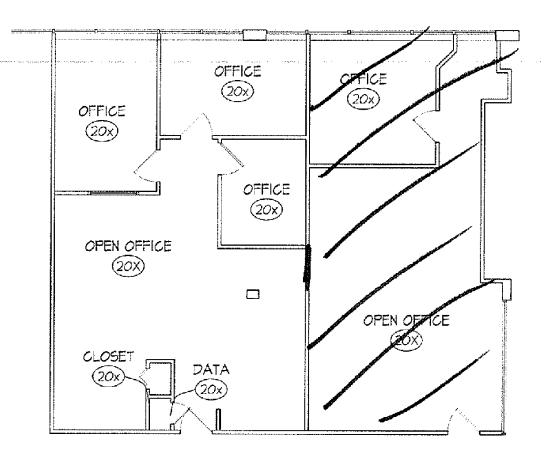




EXISTING FLOOR PLAN 910 RENTABLE SQ. FT. SCALE: 1/4" = 1'-0"

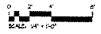




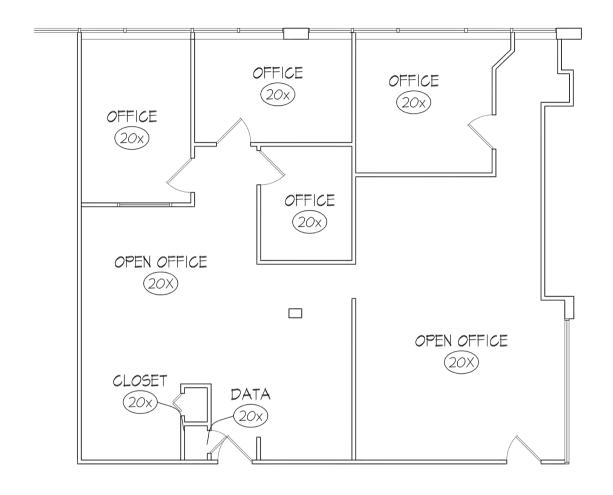


1,117 ask

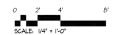
EXISTING FLOOR PLAN 1,936 RENTABLE SQ. FT.



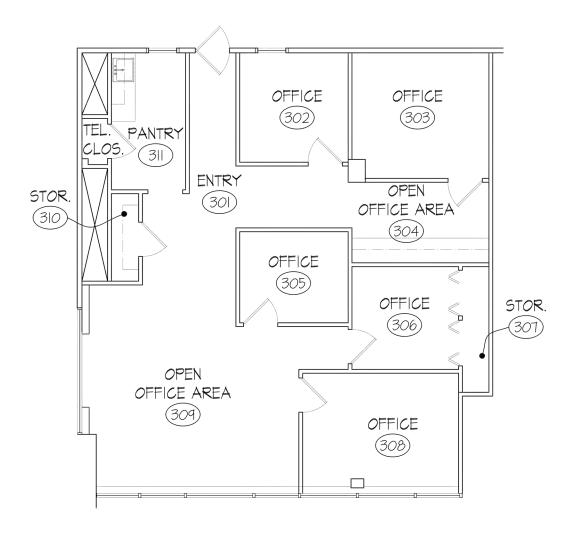




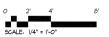
EXISTING FLOOR PLAN 1,936 RENTABLE SQ. FT. SCALE: 1/4" = 1'-0"



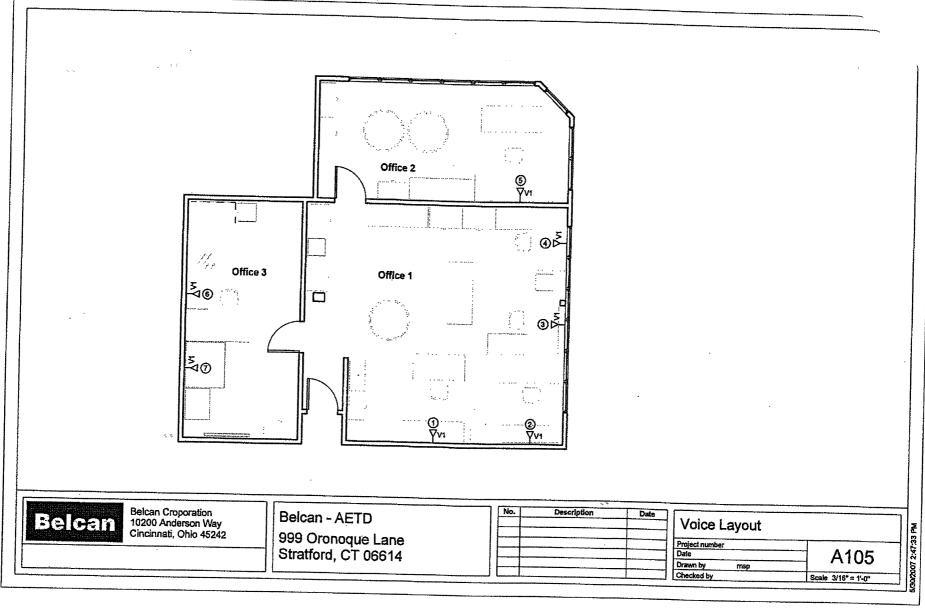




EXISTING THIRD FLOOR PLAN- 1,582 RSF SCALE: 1/4" = 1"-0"







12) 6/21/0

3~